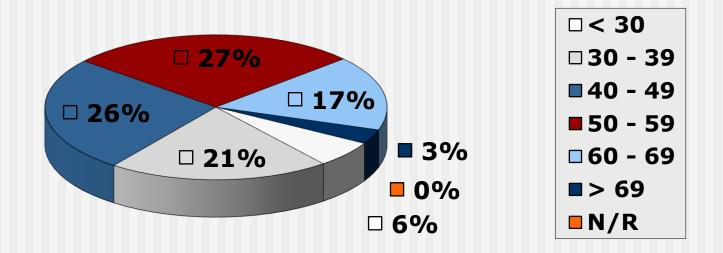
## Age Distribution: Registered Nurses/Midwives

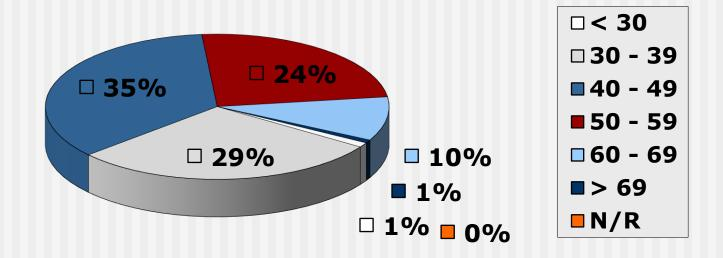


#### As at 2022-12-31

© 2023 S A Nursing Council

N/R = Not reported

## Age Distribution: Enrolled Nurses/Midwives

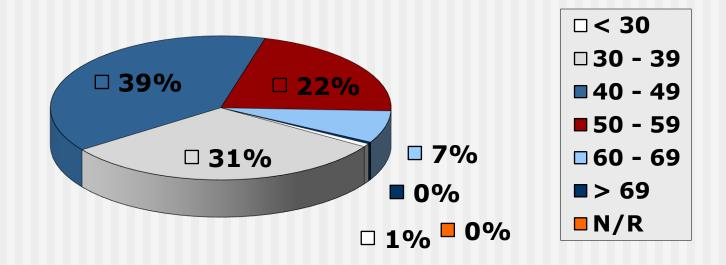


#### As at 2022-12-31

© 2023 S A Nursing Council

N/R = Not reported

## Age Distribution: Nursing Auxiliaries



#### As at 2022-12-31

© 2023 S A Nursing Council

N/R = Not reported

## Age Distribution (table): All Nurses (as at 2022-12-31)

Age Group	RN / RM	EN / EM	NA
< 25	221	3	7
25 – 29	8319	542	461
30 - 34	16099	6356	7406
35 - 39	17869	8861	11684
40 - 44	19840	9629	12942
45 - 49	20838	8745	11126
50 -54	21490	7169	7992
55 - 59	20549	5539	5239
60 - 64	18296	3632	3293
65 - 69	8956	1481	1149
> 69	4675	377	261
Not Reported	0	0	0
TOTAL	157152	52334	61560

# Age Analysis: Students (Who commenced for the first time in 2022)

Course Name	Average Age	Minimum Age	Maximum Age	Count (persons)
Professional N+M	20	17	46	1453
4-year N+M	22	18	30	12
Bridging (Gen.)	48	37	58	2
Psychiatric N	0			0
Midwifery	38	38	38	1
Enrolled Nursing (Gen.)	0			0
CHTC (Primary Health)	40	27	56,	13
OVERALL	20	17	58	1481

# Age Analysis: Students (Who completed training in 2022)

Course Name	Average Age	Minimum Age	Maximum Age	Count (persons)
Prof. N+M	20	17	46	1453
4-year N+M	20	18		12
Bridging (Gen.)	22	37		2
Psychiatric N	48			0
Midwifery	0	38		
Enrolled Nursing (Gen.)	38			1
Enrolled Nursing (Comm.)	0			0
CHTC (Primary Health)	40	27		13
OVERALL	20	17	58	1481

# Age Statistics: Notes (2022)

#### AGE DISTRIBUTION STATISTICS

- 1. Uses the date of birth of each nurse on 31 December of the specified year.
- 2. If no date of birth has been provided, a nurse is counted as Not Reported (N/R).
- 3. The figures are based on nurses resident in South Africa according to the register.

#### AGE ANALYSIS STATISTICS

- 1. Uses the date of birth of each student on the day she/he either:
  - a) commences training for the first time; or
  - b) completes his/her training.
- 2. The age analysis includes all student registrations/completions **processed** in the year specified.
- 3. The figures are based on nurses attending Nursing Education Institutions in South Africa only.

You may make use of these slides for education or research purposes, or in your own original works, provided that they are not changed and that the copyright notices are not removed.

For further information, please contact South African Nursing Council: Private Bag X132, Pretoria, 0001, Republic of South Africa Phone: +27 12 420-1000 Fax: +27 12 343-5400 E-mail: customerservice@sanc.co.za Website: www.sanc.co.za